

THE PLAN By the EPF Youth Group

THE PROBLEMS

- Future expansion and development of the vision of the Youth Group
- Promoting Youth group activities
- Expansion of the membership

POSSIBLE SOLUTIONS

Problem

• Promoting Youth group activities

Solution

- 1. Importance of communication and of a "youth communication officer",
- 2. A fun video with young patients, and a music festival (a sponsor might be needed)

POSSIBLE SOLUTIONS

Problem

• Expansion of the membership

Solution

• Develop a young patient identification strategy whereby each youth group member would be in charge of one or more countries and disease areas.

MEMBERSHIP STRATEGY

- 1. Minutes of the meeting should be sent to the other EPF Youth group members.
- 2. The members should confirm that they are willing to be committed to do this project.

<u>3.ELECT A LEADER</u>



11 EPF Members (8 countries) 20 to go(2 other countries per person)

3.ELECT A LEADER (CONT.)

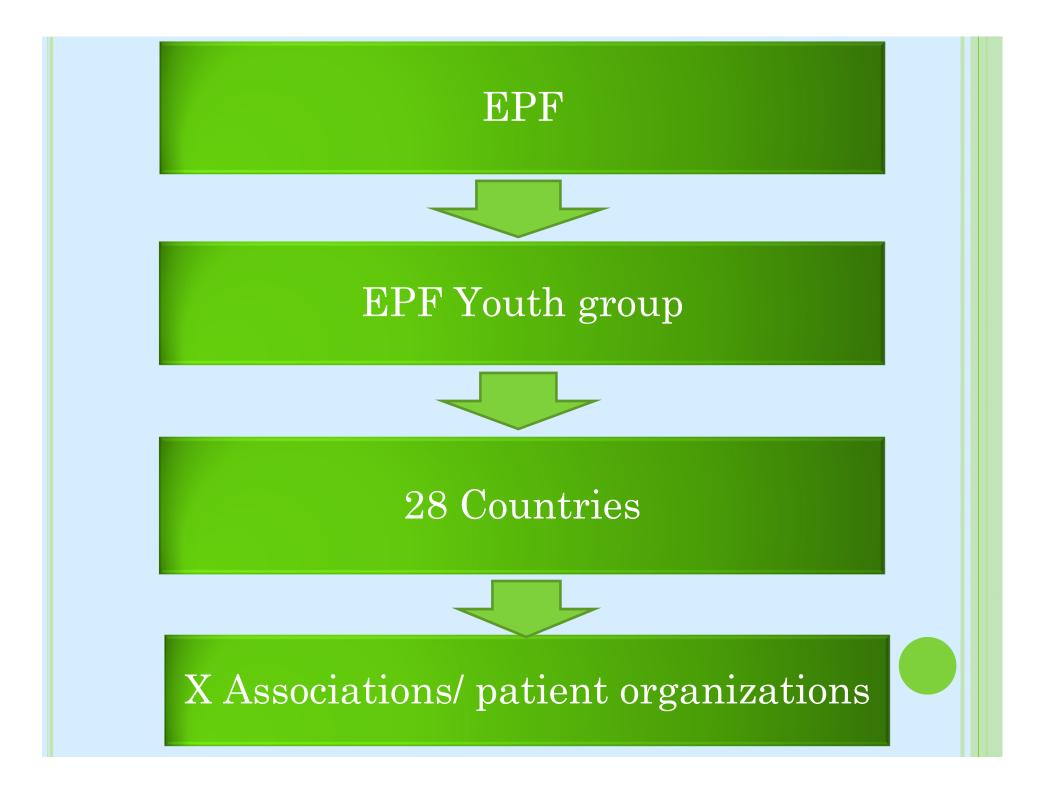
Give all the info to the leader Creation of a template to be sent to the patient organizations

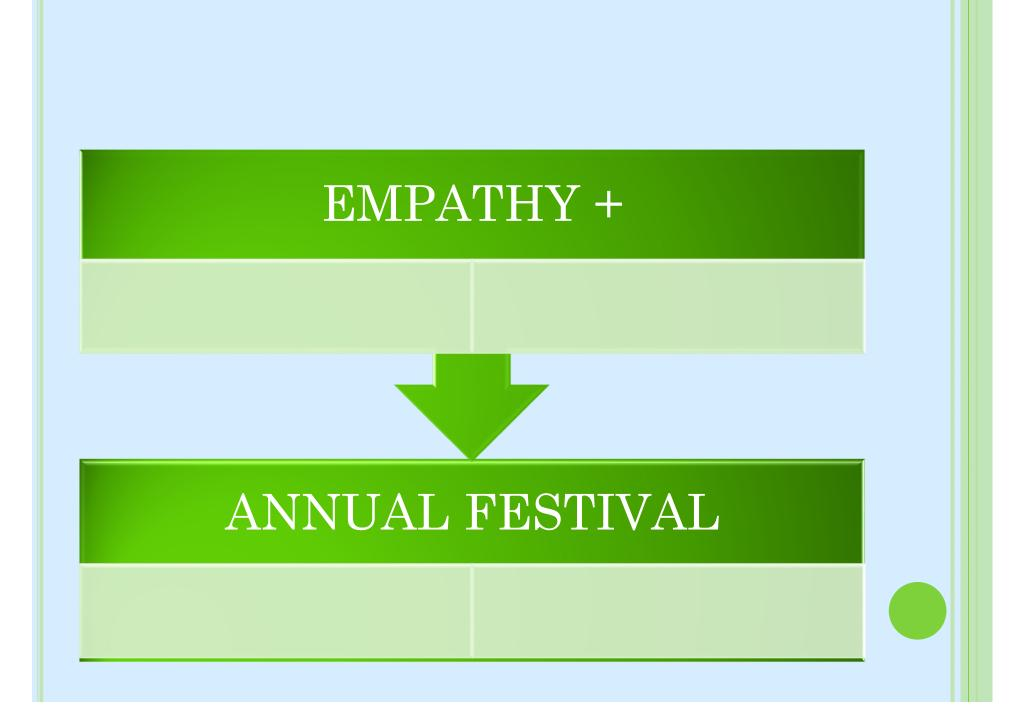
Sent role description + motivation letter

• Webinars on a monthly basis

4.MEETING WITH YOUTHS

 $\circ \pm 28$ (EPF Annual Meeting)





WORK IN PROCESS



WORK IN PROCESS



HATION AL COALITION Sends an investion to portoner orgonization to relact representative Pter to Step 2 by Plan Planz Youth Group in disengaged countries 16 11 DEPT Contact Board members to contact country patient orgs or gav and osx appoint 2 members for initial Star up. One member to come to EPFY6 to see what we do, our strategy, our p Our strategy as a benchmark for what they can establish in youth group/patient assembly.



PRESENTING/DISCUSSING/COMPARING IDEAS



EXPLAINING THE PLAN




Group 1 . (Minutes) of the meeting should be sent to the other EPF youth group members. 2. The members should (confirm? that they are Willing to be committed to this project. 3. Elect a leader 20 to go ... 28 countries -> II EPF Members = (8 countries) 2 other countries per Person give all 3.(1) Create a template info to the leader 1 2leader 1 to be sent to the Patient organisations. (11) Send Role description Receive a motivation letter inars - on a monthly basis

NEW 4. Meeting with youths (+28) 5. Explain our Network project. Ex. Martha (Malta) CAM 6. 'Leader' creates a contact list Thus : EPF EPF YOUTH GROUP 28 countries 4 x associations / patient Empathy plus organisations

THAT'S US... PART OF THE EPF YOUTH GROUP





• <u>https://www.youtube.com/watch?v=I5rI9BNcScA</u>

oThank You Very Much!